

Name and	Surname:	 	 	
Dat.e.				

MEMORANDUM

Content		Mark
l. Listening and speaking	20	
2. Reading	20	
3. Phonics	20	
4. Writing	30	
Total	90	



Listening Comprehension

Your teacher is going to read you a story about David. Listen carefully to the story while she is reading. After the story you are going to tell your teacher about yourself. Use David's story to help you.


About myself

My name is David. I am in Grade 3 and I am nine years old. I have curly, brown hair and blue eyes.

I live in Johannesburg. My favourite activity in Johannesburg is going to the zoo with my family. My favourite food is pizza with a cold Coke. I don't like vegetables. Definitely NOT broccoli.

My favourite sport is rugby. Someday a want to be a famous rugby player. When I am not playing rugby I like to draw and paint. This is my favourite hobby.

This is who I am. Can you tell me about yourself?



Listening and speaking	g rubri	С		
		2	3	4
I. Learner is able to talk about himself and uses the subjects used by David in the story.				
2. The learner talks in full sentences.				
3. Learner speaks in a clear voice.				
4. Learners uses appropriate vocabulary, grammar and uses the correct tense.				
5. Learner speaks with confidence and makes eye contact.				
Total		<u>'</u>	_	/20

I- Needs assistance 2- Partial 3- Good 4- Excellent

Reading Activity I


Independent reading – Read the story below aloud to your Teacher.


On the farm

Farmer Fred stays on a very large farm. He farms with cows, corn and sheep. He has 100 cattle and 80 sheep.


On the farm he has chickens, horses and pigs. The chickens cluck, the horses neigh and the pigs oink. The farm is full of animal sounds. Farmer Fred goes to take out the eggs in the chickens nests every morning. This morning there were 10 eggs. He was so



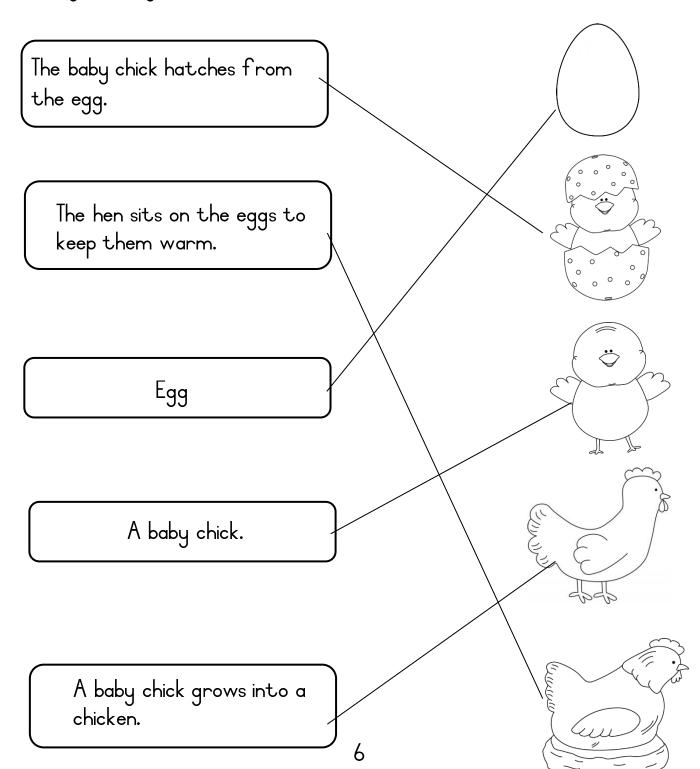




Rubric – Independent reading		
l. Words are pronounced correctly.	2	
I. Learner makes use of the reading	2	
strategies taught in the Home Language		
to make sense and monitor self when		
reading (phonics, contextual clues,		
structural analysis, sight words)		
2. Learner reads with increasing fluency and	2	
expression.		
3. Shows an understanding of punctuation	2	
when reading aloud.		
4. Reads with feeling and intonation.	2	
Total	Ю	




Look at the pictures and sentences of the life cycle of a chicken. Read the sentences and match them with the correct picture by drawing a line with a ruler.

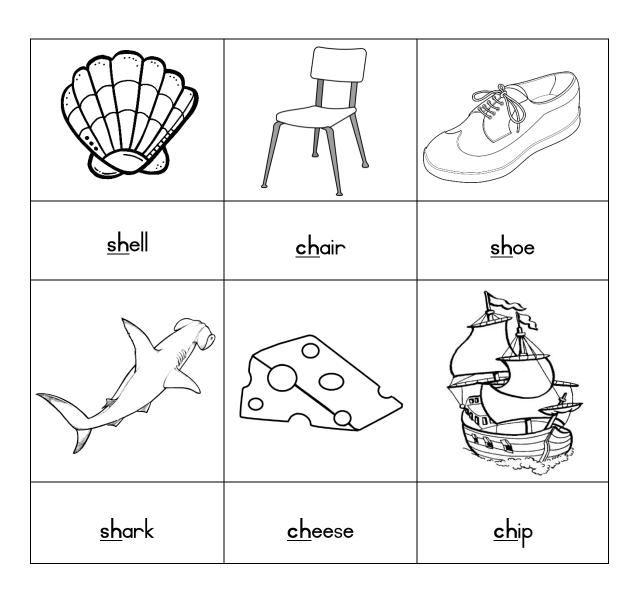


Rubric – Reading: Life cycle of a chicken		
I. I mark for each sentence matched	5	
correctly to the picture.		
Processed mark	5x2 = 10	/10

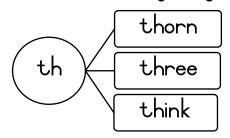
Total mark for reading section		
I. Reading activity I	10	
2. Reading activity 2	10	
Total	20	/20



I. Look at the pictures and fill in the correct beginning sound of each word by using **ch** or **sh**.(6)



2. Build words below by using th at the beginning of the word. (3)



Any correct th word.

- 3. Complete the ending of each word by using ch, sh and th. $(6 \div 2 = 3)$
 - a. Every morning I brush my tee<u>th</u>.
 - b. I use a bru<u>sh</u> to paint.
 - c. My brother caught a big fish in the sea.
 - d. After rugby practice I take a long ba $\underline{\mathsf{th}}$.
 - e. On Sunday we go to chur<u>ch</u>.
 - $f.\ I\ wi\underline{sh}$ we can go on vacation.
- 4. Fill in the correct vowel for each word by using a or 0.(6)

11 12 1 10 2 10 3 8 7 6 5	cl <u>o</u> ck	c <u>a</u> ke
	p <u>o</u> t	h <u>a</u> t
	g <u>a</u> te	r <u>o</u> ck

5. Write 4 of your own words using the vowels u and i. $(4 \div 2 = 2)$


u	i
cut, cup, hug, duck, brush	sit, dip, hit, kid
bus, run, mug, drum, plum	bite, kite, fish, gift


Any correct u and i word

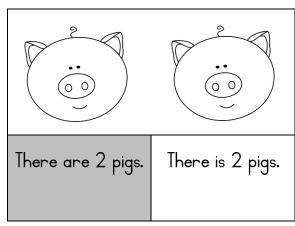
Total mark for phonics section		
I. Complete the words - sh and ch	6	
2. Building words - th	3	
3. Complete the words	3	
4. Complete the middle sounds - u and i	6	
5. Write words with a and o as an middle sound.	4÷2 = 2	
Total	20	/20




I. Colour the correct answer. (4)







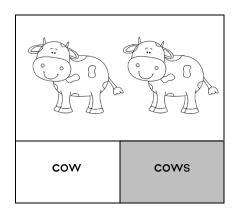


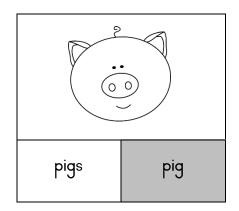
2. Use the words in the blocks to complete the sentences. (5)

what	where	why	when	who

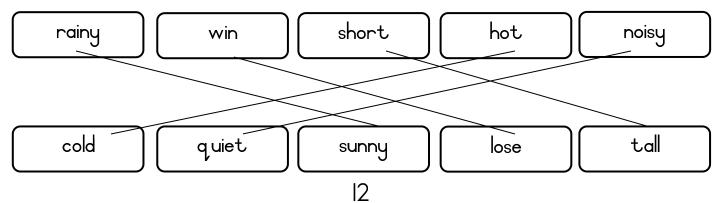
- a. Who is 9 years old?
- b. Where do you live?
- c. Why is it so cold today?

- d. When will we leave for school?
- e. What is your name?
- 3. Colour the correct answer. (2)





- 4. Write the words in the past tense. (4)
 - a. eat ate
 - b. wash washed
 - c. run ran
 - d. play played
- 5. Match the words with its opposite word by drawing a line with a ruler. (5)



Total mark for language use section		
l. Is and are	4	
2. When, why, what, where and who.	5	
3. Plurals	2	
4. Past tense	4	
5. Match the opposites	5	
Total	20	/20



Complete the missing words by filling in things about yourself.

	About n	nyself		
I am in Grade			ears old. M	y birthday is
on	·			
My hair is	_ and my eyes	are		nt.
My hair is I live in My favourite food is The food I like thee When P grow up I wo	My fo	avoyriteen	interest is	
My favourite food is	er	Mill P		•
The food I like that	ist is			•
Whet P grow up I wo	int to be a			because
M. f h h				·
My favourite hobby is	S	. because		
Something I am afro	aid of and why			
			7	SIL
		•		Y
	14			

Rubric - Writing and					
Handwriting	I	2	3	4	5
1 1	Many	Some	Few errors	Uses lines	Always uses
I. Line usage — How well	errors in	errors in	using lines	correctly	lines
did the learner use his	line usage.	line usage.	correctly.	most of	correctly.
writing lines?				the time.	
2. Spacing - How well	Many	Some	Few errors	Uses	Always uses
	errors in	errors in	using	proper	proper
did the learner space	spacing.	spacing.	spacing	spacing	spacing.
their letters and/or			correctly.	most of	
words?				the time.	
3. Letter formation-	Many	Some	Few errors	Most	Consistently
	errors in	errors in	in letter	letters	forms all
Did the learner form his	letter	letter	formation.	are	letters
letters correctly?	formation.	formation.	Few	formed	correctly.
-	Incorrect	Letters	letters	correctly.	
	letter	formed	are		
	formations.	incorrectly.	formed		
			incorrectly.		
4. Readability and	Many	Some	Few errors	Very	Always easy
	errors in	errors in	in	easy to	to read.
neatness — How easy	readability.	readability.	readability.	read.	Always
is it to read the	Difficult	Not neatly	Not as	Writes	writes
learners handwriting?	to read.	done.	neatly done.	neatly.	neatly.

Total: ____/20

Processed mark: 20÷2 = ____/10

Total mark for writing section		
I. Language use	20	
2. Writing	10	
Total	30	/30